RCC-MRx 2015 CODE: CONTEXT, OVERVIEW AND ON-GOING DEVELOPMENTS

C. Pétesch, T. Lebarbé CEA Saclay DEN/DANS/DM2S/SEMT/LISN 91191 Gif sur Yvette - France Dominique Bonne Areva NP SAS 10 rue Juliette Récamier 69 456 LYON cedex 06 – France Martine Blat

Electricité de France (EDF) Research and Development Division 77818 Moret-sur-Loing Cedex-France

Corresponding author : C. Pascal TechnicAtome 1100, avenue Jean-René Gautier Guillibert de la Lauzière 13593 AIX-EN-PROVENCE Cedex 3 – France claude.pascal@technicatome.com

ABSTRACT

RCC-MRx Code is the result of the merger of the RCC-MX 2008 developed in the context of the research reactor Jules Horowitz Reactor project, in the RCC-MR 2007 which set up rules applicable to the design of components operating at high temperature and to the Vacuum Vessel of ITER.

This code has been issued in French and English versions by AFCEN (Association Française pour les Règles de Conception, de Construction et de Surveillance en Exploitation des Matériels des Chaudières Electro-Nucléaires) in 2012, and a new edition has been published at the end of 2015.

A significant work has been performed for this edition to improve the code in order to facilitate its use and understandability, and also to have a better fit with the feedbacks of the users.

In parallel, in compliance with the EC's objectives and its own policy of openness, AFCEN proposes to make its codes evolve, taking into account the needs and expectations of European stakeholders (operators, designers, constructors, suppliers...) threw a workshop called CWA phase 2.

This paper gives an overview of the realized work and also will identify the work to be done for an opening of a standard such as RCC-MRx code.

INTRODUCTION

The design and construction rules for mechanical components of nuclear installations (RCC Codes) published by AFCEN primarily apply to safety class components. These Codes are used as a basis for contractual relations between Client and Supplier, in which case they shall be accompanied by a list of components to which they shall be applied.

RCC-MRx, developed especially for Sodium Fast Reactors (SFR), Research Reactors (RR) and Fusion Reactors (FR-ITER). It is the result, in 2009, of the merger of the RCC-MX in the RCC-MR 2007.

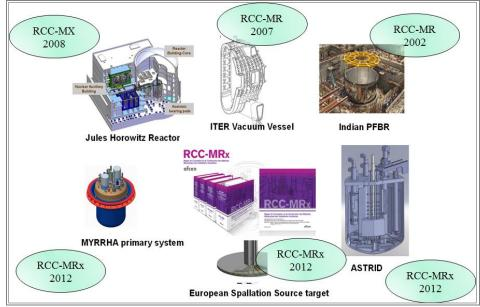


Figure 1: Illustration of code references

The scope of application of this Code exclusively covers mechanical components of a Nuclear Installation:

- important from a safety or availability point of view,
- having a leaktightness, partitioning, guidance and retaining or supporting role,
- classified as vessels, pumps, valves, piping, bellows, box structures, heat exchangers, irradiation devices and their supports, handling or drive mechanisms.

The design rules for components which are subject to irradiation were drawn up on the basis of standard nuclear installations [1]. The use of these rules for other types of irradiation (e.g. proton irradiation, irradiation producing large amounts of helium, etc.) is not covered by the Code.

The first edition of the code has been published in 2012, in French and English, by AFCEN under the name RCC-MRx. A new edition has been published at the end of 2015 [2], including the intermediate addenda of 2013 and additional modifications accepted since this addenda.

The next edition is now planed in 2018. The main objectives for the next edition are always to integrate the feedback of users, but also to develop other types of publication such as backgrounds of the rules or guidelines, for instance on the integration of a new material in the standard [3]. This paper sums up the main evolutions of the 2015 edition, and gives an overview of the next on-going developments.

NOMENCLATURE

AFCEN	French Association for NPP Design and Construction
ASN	French Nuclear Safety Authority.
ASTRID	Advanced Sodium Technological Reactor for Industrial Demonstration
CEN	European Committee for Standardization
CENELEC	European Committee for Electrotechnical Standardization
COLEN	Comité de Liaison des Equipements sous pression Nucléaies
CWA	CEN Workshop Agreement
ETSON	European Technical Safety Organisation Network
JHR	Jules Horowitz Reactor
MDEP	Multinational Design Evaluation Programme
RCC-M	Design and construction rules for mechanical components of PWR nuclear islands

IGORR 2017 Sydney

RSE-M	In-Service Inspection Rules for Mechanical Components of PWR Nuclear Islands
RPP	Rules in a Preliminary Phase
RPS	Reference Procurement Specification
REACH	Registration, Evaluation and Authorisation of Chemicals
SFR	Sodium-cooled Fast Reactor
WENRA	Western European Nuclear Regulators Association

RCC-MRx 2015 EDITION

Context

RCC-MRx is one of the seven codes published by Afcen (see figure 2).

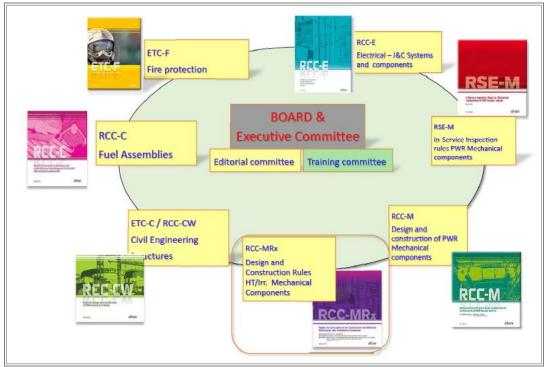


Figure 2: Afcen codes

During the last years, Afcen has diversified its offer and it includes now not only codes but also technical publications such as backgrounds of the codes (so called "criteria"), guidelines etc...It corresponds to the needs highlighted with the opening of the association to international members.

Afcen has also set up Users Groups for dedicated countries. Today, two users groups are operating, the UK users group and the Chinese users groups. Such organisations allow to collect in a more efficient way the feedback and the needs of the users to an international level, with the benefits of quality structure of Afcen (Afcen has been certified ISO 9001 for four years). Codes are modified through the following process (figure 3):

	Modification request from any user		
	↓		
	Instruction by dedicated WG		
	Preparation of Instruction File and Modification Sheet		
Possible request			
for complementary	Approval by SubCommittee		
instruction	•		
	Ļ		
-	Approval by Publishing Committee		
	Approval by General Secretary		
	Publishing of Code edition		

Figure 3: Evolution process of Afcen codes

The 2015 edition of the RCC-MRx reflects this context. The new edition includes more than 65 modifications (compared to the 2013 addenda, more than 110 modifications compared to the 2012 previous edition).

These modifications have two major roots:

- 67% are directly issued from users feedback,
- 21% are coming from the actions of harmonisation with other sets of rules.

These two points are developed later.

If we look know the repartition of the modifications in the different technical fields (see figure 4):

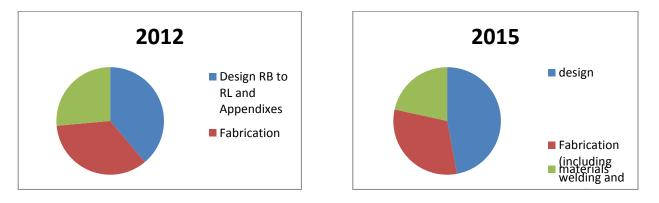


Figure 4: 2012-2015 repartition of Code Modifications

We can see that the majority of the modifications are on the design, and this trend is increasing through the past three years. The following paragraphs provides some example of code evolutions.

Users feedback: essential element of the code evolution

As said before, the main part of the code modifications is the result of the code application in a frame of a project.

The French projects JHR and ASTRID [4] through dedicated organizations have chosen to propose code evolutions in parallel with the progress of the project. Such evolutions can be very useful for all the projects using the code, it indeed allows to have a code always up to date and to integrate feedback from all kind of projects in the Code. As an illustration, figure 5 shows origin of Modification Requests for RCC-MRx 2015.

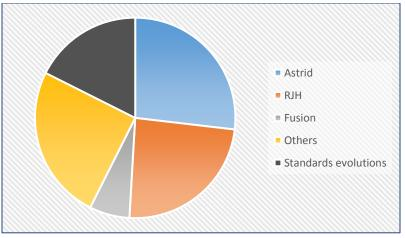


Figure 5: origin of modifications in RCC-MRx 2015

For instance the application of the volumetric examination on Aluminium parts of the JHR led to complete significantly the concerning texts in the code (parts underlined are parts added in 2015):

RM 522-3.7 An ultrasonic volum with RMC 2000.	Volumetric examination etric examination shall be performed in accordar	RM 522-3.73 The entire volun examination.	Scanning plan and degree of examination ne of the shell shall be subject to ultrasonic
RM 522-3.71	Degree and time of examination	RM 522-3.74	Evaluation of indications
	hall be performed on blanked and treated part (t Treatment for Mechanical Properties).	RMC 2300. For	e evaluated in accordance with the requirements of examinations with transverse wave method, a is performed by establishing a distance amplitude
RM 522-3.72	Procedures	correction curve	(DAC) using a reference block containing flat
	ation procedures are specified in RMC 2:	bottomed holes in angle of the used i	clined by an angle corresponding to the refraction probe
The frequencies to The shell shall be e	ollowing requirements. be used are between 4 and 10 MHz. examined by the straight longitudinal wave metl nsverse wave method with a 45° refraction and	RM 522-3.75	Recordable conditions and examination criteria
When specified ir above may be com refraction angle in	the purchase order, examinations prescril pleted by a transverse wave examination with the circumferential direction of the part (when or / thickness permits this). When necessary,	anomalies like tho class 3 of prEN-4	e discarded in the event of one or more internal ose whose importance and number are defined as 050 <i>NF EN 4050-4</i> with the additional value (for al wave method) of 50% as the back echo drop
<mark>refraction angle of</mark>	f the probe can be adapted so as to allow internal walls of the shell.	criterion.	ngular, radial and axial marking) shall be mapped.

Figure 6: illustration of code modification

Such complements have been added for examinations, welding but also procurements (exchangers). In a similar way, the work on Eurofer material [5] continues and the set of material characteristics (in PPR, A3.19AS) has been completed with the creep data, the work is nevertheless still on-going for the irradiated data.

The following table gives an illustration of the possible panel of modifications issued from users' requests:

Modified part	Topic			
RS 8241	Introduction of Ni Gr6 and Inconel 625 coatings.			
RS, RM	Addition of an alternative rule for temporary attachments on thick stainless steel plates.			
A3.5SA.2	Additional physical properties for A3.5SA (800SPH).			
RPP 4 RM 243.3	Integration of Eurofer feedback of thick plates procurement.			
RPP4 A3.19AS Additional creep characteristics for Eurofer.				

RD RK RL 2220	L 2220 Clarification of the procurement rules for boltings according standards in D, K and L volumes.			
RB 4231.4 RC 4230 RS Improvement of the understanding of the high temperature weld assemblies requirements.				
RB 3200	Introduction of a temporal partitioning in the ratchetting rule in significant creep.			
RB 3251	251 Limitation of membrane plus bending stresses for negligible creep rule.			
A3.1S.83	Update of the minimal flux dependant toughness curves for 316L(N) including new ITER (SDC-IC) data.			
RB 3500 Introduction of finite element calculation for primary stresses in RB 3500.				
RS 2600 JHR feedback: integration of the use of filler metal with automatic metal inert gas welding used for 6061 Te				
RB 3282	Following DIRx 15-032, modification of RB 3282.12 for text clarification.			
A3.2A.69	Modification of A3.2A.69 on 6061-T6 swelling.			
A3.7S Mechanical properties Rp0.2%min, Rm min, and Sm above 450°C. 7S limitation use for negligible creep d				
RM 522-3 RM 522-7	JHR feedback for ultrasonic examination.			
RB 2210 RD 2223	JHR feedback for exchanger procurement.			
A3.xx.54 Precision on creep strain data.				

Table 1: Modifications list, feedback roots

Harmonization actions

The other source of modifications included in the 2015 edition is the actions performed to maintain the consistency of the RCC-MRx with other sets of rules linked with it.

First, the code includes references to other systems (identified for instance in table RA 1300):

- Regulations texts,
- ISO standards,
- European standards,
- ASME/ASTM/AWS texts,
- technical publications.

The RCC-MRx refers to more than 200 standards and publications. We can see in table 2 that the modifications could come from an evolution of the reference standard (one third of the European standards are reviewed each year) or of the regulation text, or it could come also from the working group and sub-committee decision to ensure consistency or pathway with other set of rules (as for instance with RCC-M [6] or EN 13445 [7], EN 13480 [8]).

Modified	Topic		
part	_		
RS 7433	Update of the requirements on the check of		
	instruments used for measuring welding parameters		
	accordingly with RCC-M and EN ISO 17662		
	evolutions.		
RS	Modification of steels grouping, accordingly with		
3242.12	RCC-M.		
RS 2120	Procurement of filler materials others than RCC-		
	MRx.		
RS 7700	Ensuring consistency for acceptance criteria for		
	radiographic examination.		
RB,RD,	Consistency between procurements according RCC-		
RM	MRx, RCC-MR and RCC-M.		
RB 3700	Bellows design rules harmonization.		
RA 1300	Update of the standards references listed in the tome		
RMC	3 and consequences on synthesis table RA 1300.		
RA 1300	Update of the standards references listed in the tome		
RM	2 and consequences on synthesis table RA 1300.		
A9.J3S	Consistency between Jr and Sr,St values.		
RDG 4000	Clarification of the possibility to use EN		
RD 3650	13445/13480 alternatively to N3Rx and anchors		
movement consideration.			
RMC 2000	Consideration of the RCCM evolution for RMC		
	2000 chapter.		

Modified	Topic		
part			
RDG 3310	Homogeneisation with RCC-M : correction		
	corrective action /preventive action.		
RB 5240	Homogeneisation with RCC-M: consideration of the		
	supports during hydraulic test.		
RA 1300	Update of the standards references listed in the tome		
RF	5 and consequences on synthesis table RA 1300.		
RM RMC	Homogeneisation with RCC-M (2013, 2014 and		
	2015) for tomes 2 and 3.		
REC	Integration of the 2005/12/12 order modification.		
RS	Update of the standards references listed in the tome		
	4.		
RS 4000	Integration NF EN ISO 9606-1 standard.		
Tomes 4,	Consideration of the RCC-M modifications since		
5	2012.		
A14.2450	Precision added consistent with RCC-M evolution.		
REC 3200	Put in conformity of the welding and fabrication		
	disposition with the COLEN interpretation sheets		
	validated by ASN.		
REC 3200	Put in consistency of Section II with ESP order		
	modification.		
Tome 1	Update of the standards references listed in the tome		
	1.		

Table 2: Modifications list, harmonization roots

The update of references include to follow the evolution of material or process (welding..) standards, but also more complex structures when it deals with references such as RCC-M or EN 13445 for instance.

In these cases, specific benchmarks may be needed to evaluate the consistency of two standards, but also to have the possibility for the experts to share their knowledges. We can quote OECD or CORDEL initiatives as examples ([9] and [10]).

In a similar way, an action of comparison of EN 13445 and RCC-MRx rules concerning creep rules has been engaged ([11], [12]).

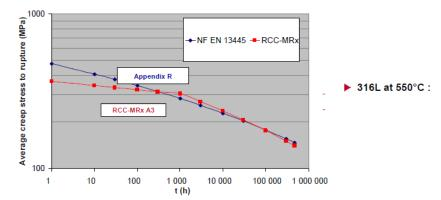


Figure 7: comparison EN 13445/ RCC-MRx

This work has been shared with the EN 13445 working group dealing with creep (WG 59 of Technical Committee 54) and will lead to code modification in the future.

This work of harmonization is also engaged through an European workshop (CEN workshop 64, see below).

Evolutions of the code: benefit for any project

Feedback from projects are continuous

2014-2018 CEN WORKSHOP 64

Objectives

The proposal consists into a voluntary mechanism for a broad set of partners involved with design and construction of nuclear facilities in Europe. It will allow partners not yet using AFCEN codes to learn about these codes. It will also give the opportunity to all participants to express their specific requirements for the long term modifications of the Codes including identification of pre-normative research where necessary.

During this process, other solutions in existing codes shall be considered. In ideal case, the result should be a combination of solutions from others codes, sometimes also allowing alternate approaches.

The prospective work to be done would be applicable to GEN III and IV NPPs and long-term operation/lifetime extension for GEN II NPPs.

First results

The prospective group dealing with GEN IV reactors has already identified a list of technical points as potential topics for a code improvement or a research and development topic:

- Environmental degradation of material in innovative coolants,
- Weld procedures and weld performance,

- High temperature data for accident situations,
- Europeanization,
- Miniature test Procedures such as small-punch and nano-indentation,
- Long-term degradation, 60 years design life, property extension,
- New materials, fabrication, codification,
- Coating and surface treatments,
- On-line enabled material data base
- Modernized Design Rules Design by Analysis including FEM,
- High temperature degradation (creep, creep-fatigue, ratcheting, buckling, cyclic softening/hardening..),
- High irradiation degradation,
- Fuel cladding design rules,
- Residual stresses...

These topics have been prioritized and first proposals of modification and R&D have been established by the PG (Prospective Group).

Some modifications proposals of RCC-MRx code have also been proposed within the Workshop and are now under instruction threw Afcen procedure:

- Use of the code in innovative coolant environment,
- Negligible creep curve,
- Extension of Temperature Range for Mechanical Properties of Specific Materials in RCC-MRx,
- Extension of creep strain and rupture data range.

OTHER DEVELOPMENTS: GUIDELINE IN SUPPORT TO CODIFICATION

With the first feedbacks of the code uses, it appears that there is a particular expectation on how to proceed with the introduction of new materials in the code. It leads to develop other kind of publications such as guidelines, to answer to this need. One guideline [3] as been published in 2017 with the aim to present the procedure to be followed for acquiring and gathering the data which describe the physical and mechanical behaviour of the material, necessary to apply the component design rules available in the RCC-MRx code.

The purpose of the guide is to help the user to establish his material file, with a clarification of the content expected by the code organisation.

For the moment the guideline is limited to base metal material, candidate to an introduction in the RCC-MRx. The different characteristics needed for design are identified in the code and summarised:

the	RCC-MRx, according to the envisaged service conditions		
Envelope	Property or physical parameter	Minimum file	
	Coefficient of thermal expansion, mean and/or instantaneous	Х	
_	Specific heat capacity	Х	
	Thermal conductivity	Х	
Physical properties	Thermal diffusivity	Х	
	Density	Х	
	Young's modulus	Х	
	Poisson's ratio	Х	
	Negligible creep curve (or maximum allowable service temperature)	Х	
Border lines	Thermal ageing curve (or maximum allowable service temperature)	Х	
	Negligible irradiation curve		
	Maximum irradiation curve		
Tensile conventional	Mechanical properties $R_{p0.2\%}$ (or $R_{p1\%}$) and R_m	Х	
	Elongation A	Х	
plastic behaviour	Necking Z		
	Tensile stress-strain curve at A _{gt}	Х	
Fatigue	Cyclic curves, coefficients K_{ϵ} , K_{ν} and K_{s}		
behaviour	Fatigue curve	Х	
	Creep fracture stress		
Viccoplastia	Creep strain rule		
Viscoplastic - behaviour -	- Primary creep		
bellavioui	- Secondary creep		
	Fatigue-creep interaction diagram		
Fracture Fracture toughness J _{Ic} or K _{Ic} or impact strength kV		Х	
	Tensile conventional plastic behaviour		
Behaviour after	Fatigue behaviour		
ageing	Short-term viscoplastic behaviour		
	Fracture mechanics		
	Tensile conventional plastic behaviour		
Deleasioner	Fatigue behaviour		
Behaviour after irradiation	Viscoplastic behaviour		
irradiation	Fracture mechanics		
F	Irradiation phenomena (swelling, irradiation creep, etc.)		

 Table 3: material properties required in the material application file for introduction of a new material in the RCC-MRx, according to the envisaged service conditions

The establishment of these properties requires a dedicated experimental program and the guideline gives general indications and good practices to perform this program in line with the background of the data already included in the code. Thus a reference to existing standards is made whenever it is possible but the door is still open to alternative practices, to be justified, taking into account the innovative aspect of the material or the process.

The tests to be performed for the eight families are indicated on the table with the following structure:

- Determined characteristics,
- Test program conditions,

- Test performance conditions,
- Documentation.

To facilitate the use, tables are also given in the end of the guideline, as illustrate below:

Table 4: Guide for introducing a new material in the RCC-MRx - extract

A3	A3.X.2: Physical properties						
ş	Properties	Test type	Relevant standards	Number of tests	Temperature range	Comments or RCC-MRx requirements	
.21	Coefficients of thermal expansion	Absolute dilatometry	ASTM E228	3 per T	$T_{min} \text{ to } T_{max} + 50^{\circ}\text{C}$ Recommended: $\Delta T \leq 50^{\circ}\text{C}$	 Recommended method: absolute dilatometry. The mean and instantaneous values are required relative to 20°C. 	
.22	Young's modulus	Ultrasonic propagation	Ultrasonic ASTM E111 ASTM E1875 1 per T	1 per T	$T_{min} \text{ to } T_{max}$ Recommended: $\Delta T \le 50^{\circ}\text{C}$	• Method based on ultrasonic wave propagation.	
.23	Poisson's ratio		ASTM E1875 ASTM E1876	1 per 1	20°C	• Method based on ultrasonic wave propagation.	
.24	Density	Immersion in a solvent	N/A	1 per T	$T_{min} \text{ to } T_{max}$ Recommended: $\Delta T \le 50^{\circ}\text{C}$	• Test by immersion in water.	
.25	Specific heat capacity	DSC calorimetry	N/A	3 per T	3 per T		• DSC calorimetry (thermal capacity).
	Thermal conductivity	Hot wire method	ISO 8894			$T_{min} \text{ to } T_{max}$ Recommended: $\Delta T \le 50^{\circ}C$	 To be deduced from the thermal capacity and diffusivity measurements. Or hot wire method.
	Thermal diffusivity	Flash method	ASTM E1461 ASTM E2585			• Flash method.	

CONCLUSION

The new edition of the RCC-MRx has been published at the end of 2015. This edition is the conclusion of three years of application of the code. Nevertheless, work is still in progress, related to the feedback, in the scope of rules, definition and way to use them, but also in order to share this feedback at the scale of international background and request. Other works (also called studies) are on-going or will start very soon to support the code:

- two Studies are now closed :
 - New material study: closed in 2016 and concluded by Afcen technical publication on introduction of a new material ([13], [14] and [3]),
 - Irradiation study: closed in 2016, future modifications implemented in the next edition of RCC-MRx will come from this study [13].
- two Studies will start in 2017-2018 :

- o fast fracture : equipment specification guideline for the drafter,
- Rewriting french regulation parts (REC 3200).

A next step is also engaged with the European Community to prepare the future standards, to anticipate their needs in term of research, to be sure to get in time answers for the GEN IV technical issues.

REFERENCES

- 1 C. Pascal, C. Pétesch, T. Lebarbé, S. Dubiez Le Goff Radiation damage and material limits: illustration of a way to codify rules with the RCC-MRx Code, IGORR 2014, Bariloche Argentina, November 17-21.
- 2 RCC-MRx, 2015 edition, "Design and Construction Rules for Mechanical Components of Nuclear Installations: high temperature, research and fusion reactors", AFCEN.
- 3 PTAN-AFCEN 2017 "Guide for introducing a new material in the RCC-MRx Requirements and recommendations for obtaining the data necessary for preparing the Properties Groups for the materials in Appendix A3 of the RCC-MRx", AFCEN.
- 4 M. Blanc, C. Petesch, Th. Lebarbé, O. Gelineau, M Blat, Consistency between evolution of codified rules and SFR prototype development: ASTRID and RCC-MRx example, PVP2014, Anaheim, USA July 20-24, 2013.
- 5 A.-A.F. Tavassoli, E. Diegele, R. Lindau, N. Luzginova, H. Tanigawa, Current status and recent research achievements in ferritic/martensitic steels, Journal of Nuclear Materials 455 (2014) 269–276.
- 6 RCC-M 2016 edition, "Design and construction rules for mechanical components of PWR nuclear islands", AFCEN.
- 7 EN 13445, "Unfired pressure vessels", 2014 edition, AFNOR.
- 8 EN 13480, "Metallic industrial piping", 2012 edition, AFNOR
- 9 Y. Kayser, S. Marie, S. Chapuliot, P. Le Delliou, C. Faidy BENCH-KJ: benchmark on analytical calculation of fracture mechanics parameters KI and J for cracked piping components – final results and conclusions Transactions, SMiRT-23 Manchester, United Kingdom - August 10-14, 2015 Division II, Paper ID 133.
- 10 Dr. Andrew Wasylyk CORDEL Codes & Standards Task Force International Code Convergence AFCEN International conference 25th March 2015, Paris.
- 11 S. Dubiez-Le Goff, A. Martin, D. Bonne: Analysis of the EN 13 445 creep rules and comparison with RCC-MRx creep rules, Creep 2015, 13th International Conference on Creep and Fracture of Engineering Materials and Structures, May 31 – June 4, 2015, Toulouse, France.
- 12 S. Holmström, N. Luzginova, Negligible creep of P91 steel, Proc. ECCC conference, Creep & Fracture in High Temperature Components, Design & Life Assessment, May 5-7th 2014.
- 13 C. Pétesch, T. Lebarbé, M. Blat, D. Bonne, F. de la Burgade RCC-MRx edition 2015: Overview of three years of developments, PVP 2015, Boston, July 19-23, Paper 45270.
- 14 Pétesch C., Lebarbé T., Chosson R., Bonne D., Dubiez-Le Goff S., Blat M., Vallot D. (2017), "Introduction of new materials in codes: a challenge for innovative reactors, SMIRT-24, Busan, 10-01-02.